
Resetting Technique

- Sit comfortably, with your spine erect and shoulders relaxed.
- Place hands on your knees palms up.
- Close your eyes.
- Imagine a blue colored tube (channel) in the center of your body, from the very bottom of your spine to the top of your head. The diameter of the tube is about one inch.
- On both sides of the blue channel, imaging two smaller tubes, which start from your nostrils, go around your brain and all the way down your body where they connect to the central larger tube. The channel on the right side of your body is white and the channel on the left side of your body is red.
- Breath in through both of your nostrils and follow the air going through side channels all the way down your body.
- The air you are breathing is fresh and crispy, with sunlight and spring breeze, and salt of the oceans, it is refreshing and nourishing, bright and radiant!
- Once the breath reaches the point of connection of all three channels, pause.. Hold the breath for as long as it is comfortable for you plus a few more moments.
- Imagine that all the blockages and impurities are accumulating in the intersection of three channels.
- Breath out, mentally pushing the air through the central blue channel forcefully all the way out of your body.
- Imagine that all the blockages and impurities get pushed out of your body through the blue channel and you see the brown cloud on top of your head, which dissolves in the air and turns into light.
- Repeat three or nine times. Once you are done, stay still for a few seconds noticing the changes in your breathing, how clear the channels are and how easy air flows through.
- Enjoy.





Six Stages of Experiencing Tea



TEA CHEMISTRY



Main Types of Tea

2. Origin | Goût de terroir

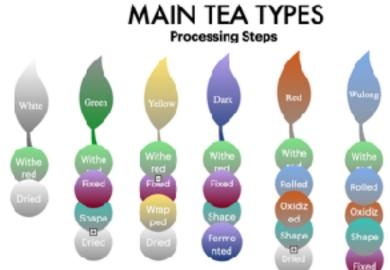
1. Zhejong | Langing 2. Pejon | Wuyi Shan | hading | Anal

3. Georgiong | Feeglvong Sten 4. Yearon | Jingmol Ston | Yibeng | Balongu Shan | York | Basin 5. Achd | Gliman

Volatile flavor compounds

Main Types of Tea

Review:



Skillful Way of Brewing Tea Attention + Knowledge

Essentials

FLOATING MOUNTAIN [Tee School | 5S 1.5

Tea Brewing Tips #1



AIN |Tea School | SS 1.5

Tea Brewing Tips # 2 Never pour hot water directly on tea leaves



FIGATING MOUNTAIN [Tex School | SS 1.3

Main Types of Tea

Brewing Techniques



FLOATING MOUNTAIN | Tea School | SS 1.3

Tea Brewing Tips # 3



FLOATING MOUNTAIN | Tea School | \$5 1.5

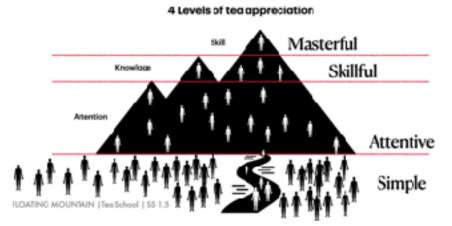
Tea Brewing Tips # 4

FLOATING MOUNTAIN | Yea School | SS 1.5

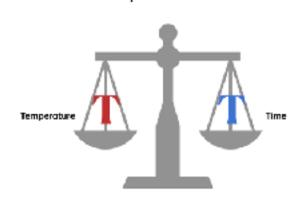
MAIN TEA TYPES



The Ways to Brew Tea



Tea Brewing Tips # 5 Always balance 2 T




Which sense is the most important?













All senses are inter stimulating












All senses are inter stimulating













Senses have series circuit







Inside oriented


Six Senses for Tea Appreciation


Outside oriented



External








Internal



5 vs 10,000





























5 vs 10,000















What are we going to talk about

Day 1 - Welcome!

Day 2 - What is so special about tea - how to find your cup of tea?

Day 3 - Main types of tea - which one is yours?

Day 4 - Seven essentials of good tea - what do you really need to make good tea?

Day 5 - The ways to brew tea - how to make good tea?

Day 6 - Six senses for the best tea experience.

Day 7 - Tea in four seasons - what to drink when?

Day 8 - How to make tea make magic for you - create your ritual.



Questions?

